

STATEMENT FOR:

AVDHESH BHARDWAJ

Beginning Total Value (as of 12/1/23) Ending Total Value (as of 12/31/23) Includes Accrued Interest \$6,734.15 \$7,095.35

Access Your Account Online At

www.etrade.com or call 800-387-2331

Morgan Stanley Smith Barney LLC. Member SIPC. E*TRADE is a business of Morgan Stanley.

#BWNJGWM

AVDHESH BHARDWAJ 705 MELILOT LN ALPHARETTA GA 30004

INVESTMENTS AND INSURANCE PRODUCTS: NOT FDIC INSURED • NOT A BANK DEPOSIT • NOT INSURED BY ANY FEDERAL GOVERNMENT AGENCY • NOT BANK GUARANTEED • MAY LOSE VALUE • UNLESS SPECIFICALLY NOTED, ALL VALUES ARE DISPLAYED IN USD

Page 2 of 12

Research Ratings & GIMA Status Definitions

MORGAN STANLEY RESEARCH RATINGS

Morgan Stanley does not assign ratings of Buy, Hold or Sell to the stocks they cover. These ratings, Overweight, Equal-weight, Not-Rated and Underweight, are not the equivalent of Buy, Hold, and Sell, but represent recommended relative weightings. To satisfy regulatory requirements, Morgan Stanley corresponds Overweight, their most positive stock rating, with a Buy recommendation, they correspond Equal-weight and Not-Rated to Hold and Underweight to Sell recommendations, respectively. For ease of comparison, Morgan Stanley Smith Barney LLC has normalized these ratings so that (1) corresponds to Buy recommendations, (2) corresponds to Hold recommendations, and (3) corresponds to Sell recommendations. Research ratings are subject to change and may have changed by the time you read this statement. Please refer to a Morgan Stanley research report for a complete description of Morgan Stanley's rating system and Morgan Stanley's actual proprietary rating on any covered company. Morgan Stanley's ratings are described below:

MORGAN STANLEY SMITH BARNEY LLC NORMALIZED CODE / MORGAN STANLEY RATING: **DEFINITION**

- 1 / Overweight (0): The stock's total return is expected to exceed the average total return of the analyst's industry (or industry team's) coverage universe, on a risk-adjusted basis, over the next 12-18 months
- 2 / Equal-weight (E): The stock's total return is expected to be in line with the average total return of the analyst's industry (or industry team's) coverage universe, on a risk-adjusted basis, over the next 12-18 months
- 2 / Not-Rated (NR): Currently the analyst does not have adequate conviction about the stock's total return relative to the average total return of the analyst's industry (or industry team's) coverage universe, on a risk-adjusted basis, over the next 12-18 months
- 3 / Underweight (U): The stock's total return is expected to be below the average total return of the analyst's industry (or industry team's) coverage universe, on a risk-adjusted basis, over the next 12-18 months

NAV, NA or ** appearing for Morgan Stanley Research indicates that the ratings for this company are not available because of a Morgan Stanley policy.

MORNINGSTAR, INC. EQUITY RESEARCH RATINGS

For ease of comparison, Morgan Stanley Smith Barney LLC has normalized Morningstar, Inc.'s proprietary research ratings to a 1 (Buy), 2 (Hold), and 3 (Sell), which differs from Morningstar, Inc.'s rating system. Research ratings are subject to change and may have changed by the time you read this statement. Please refer to a Morningstar, Inc. research report for a complete description of Morningstar, Inc.'s rating system and Morningstar, Inc.'s actual proprietary rating on any covered company. Morningstar, Inc. research ratings displayed are for U.S. exchange-listed securities only. Morningstar, Inc.'s ratings are described below:

MORGAN STANLEY SMITH BARNEY LLC NORMALIZED CODE / MORNINGSTAR, INC.'S RATING: DEFINITION

- 1 / 5-STARS: Appreciation beyond a fair risk-adjusted return is highly likely over a multiyear time frame.
- 1 / 4-STARS: Appreciation beyond a fair risk-adjusted return is likely.
- 2 / 3-STARS: Indicates that investors are likely to receive a fair risk-adjusted return (approximately cost of equity).
- 3 / 2-STARS: Investors are likely to receive a less than fair risk-adjusted return.

3 / 1-STARS: Indicates a high probability of undesirable risk-adjusted returns from the current market price over a multiyear time frame.

Relevant benchmarks: In North America the relevant benchmark is the S&P 500 Index, in Europe and in Asia, the relevant benchmarks are generally the S&P Europe 350 Index and the S&P Asia 50 Index.

MOODY'S INVESTORS SERVICE AND STANDARD & POOR'S CREDIT RATINGS

The credit rating from Moody's Investors Service and Standard & Poor's may be shown for certain securities. All credit ratings represent the "opinions" of the provider and are not representations or quarantees of performance. Please contact us if you require further information or assistance in interpreting these credit ratings.

GIMA STATUS IN INVESTMENT ADVISORY PROGRAMS

Global Investment Manager Analysis (GIMA) reviews certain investment products in various advisory programs. For these programs, a GIMA status will apply:

Focus (FL): Investment products on the Focus List have been subject to an in-depth review and possess GIMA's highest level of confidence.

Approved (AL): Investment products on the Approved List have typically been subject to a less rigorous review process and have been approved for recommendation to investors.

Not Approved (NL): Investment products that were previously on the Focus List or Approved List but are no longer on either of those lists. GIMA no longer covers these products.

For more information, please contact us for the applicable Morgan Stanley ADV brochure.

Page 3 of 12

Expanded Disclosures

Expanded Disclosures, which apply to all statements we send to you, are provided with your first statement and thereafter twice a year.

Questions regarding your account may be directed to us by using the contact information on the statement cover page.

Errors and Inquiries

Be sure to review your statement promptly, and immediately address any concerns regarding entries that you do not understand or believe were made in error by contacting us by using the contact information on your statement cover page. Oral communications regarding any inaccuracy or discrepancy in this statement should be re-confirmed in writing to further protect your rights, including rights under the Securities Investor Protection Act (SIPA). Your statement will be deemed correct unless we receive a written inquiry of a suspected error. See your account documentation for special rules regarding your rights and responsibilities with respect to erroneous electronic fund transfers, including a description of the transfers covered. For concerns or complaints, contact us.

Senior Investor Helpline

Senior Investor clients or those acting on their behalf have a convenient way to communicate with our Firm by calling us at (800) 280-4534 Monday-Friday 9am-7pm Eastern Time.

Account Valuation

Account values are computed by adding (1) the market value of all priced positions, (2) valuations utilizing industry service providers and/or outside custodians for other positions, and (3) adding any credit or subtracting any debit to your closing Cash, Money Market Funds and/or Deposit balance. Cash, Deposits and Money Market Funds are displayed on a settlement date basis, and other positions are displayed in your account on a trade date basis. The values of fixed income positions in summary displays include accrued interest in the totals. In the "Holdings" section, fixed income market value and accrued interest are also displayed in separate columns. Accrued interest is the interest earned but not yet paid on the bond since its last interest payment. In most cases, it is calculated from the date of the last coupon payment (or "dated date") through the closing date of the statement. Foreign Currency Deposits are reflected in U.S. dollars as of the statement end date. The Annual Percentage Yield (APY) for deposits represents the applicable rate in effect for your deposits at the statement ending date. This APY may be different than the APY that was in effect during the statement period. For current Bank Deposit or Money Market Fund yields, go to

Additional Retirement Account Information

Tax-qualified account contributions are subject to IRS eligibility rules

and regulations. The Contributions and Distributions information in this investors seeking high profits or quick returns with considerable statement reflects information for a particular account, without reference to any other account, and is based on information provided by you. The deductibility of an individual contribution depends upon your Modified Adjusted Gross Income and coverage by a retirement plan at work. Check with your tax advisor to verify how much you can contribute, if the contribution will be tax deductible, and if special rules apply. The information included in this statement is not intended to constitute tax, legal or accounting advice. Contact us if any of this information is incorrect.

Availability of Free Credit Balances and Financial Statements

Under the customer protection rules of the SEC [17 CFR §240.15c3-3], we may use funds comprising free credit balances carried for customer accounts here, provided that these funds are payable to customers on demand (i.e., are free of a lien or right of set-off in our favor or on behalf of some third party to whom you have given control). A financial statement of this organization is available for your personal inspection at its offices, or a copy will be mailed to you upon your written request.

Gain/(Loss) Information

Gain/(Loss) is provided for informational purposes. It is not a substitute for Internal Revenue Service (IRS) Form 1099 (on which we report cost the applicable margin interest rate by the daily close of business net basis for covered securities) or any other IRS tax form, and should not be used for tax preparation. Unrealized Gain/(Loss) provided on this statement is an estimate. Contact your own independent legal or tax advisor to determine the appropriate use of the Gain/(Loss) information on this statement. For more information, contact us.

Tax Reporting

Under Federal income tax law, we are required to report gross proceeds month. For interest rate information, log into your account online and of sales (including short sales) on Form 1099-B by March 15 of the year following the calendar year of the transaction for reportable (i.e., non-retirement) accounts. For sales of certain securities acquired on or after January 1, 2011 (or applicable date for the type of security) we are also required to report cost basis and holding period. Under IRS regulations, if you have not provided us with a certification of either U.S. or foreign status on applicable Form W-9 or W-8, your accounts may be subject to either 24% back-up withholding or 30% nonresident alien withholding on payments made to your accounts.

Investment Objectives

The following is an explanation of the investment objective alternatives applicable to your account(s): Income - for investors seeking regular income with low to moderate risk to principal; Capital Appreciation - for MMFs open to natural person investors only) seek to preserve value at www.morganstanley.com/wealth-investmentstrategies/ratemonitor.html. investors seeking capital appreciation with moderate to high risk to principal; Aggressive Income - for investors seeking higher returns either other MMFs will fluctuate and when you sell shares they may be worth as growth or as income with greater risk to principal; Speculation - for

possibility of losing most or all of their investment.

Listed Options

Information with respect to commissions and other charges related to the execution of options transactions has been included in confirmations of such transactions previously furnished to you and such information will be made available to you promptly at your request. Promptly advise us of any material change in your investment objectives or financial situation.

Important Information if You are a Margin Customer(not available for certain retirement accounts)

If you have margin privileges, you may borrow money from us in exchange for pledging assets in your accounts as collateral. The amount you may borrow is based on the value of eligible securities in your margin accounts. If a security has eligible shares the number of shares pledged as collateral is indicated below the position. If you have a margin account, as permitted by law, we may use certain securities in your account for, among other things, settling short sales or lending the securities for short sales, for which we may receive compensation.

Margin Interest Charges

We calculate interest charges on margin loans as follows: (1) multiply settled debit balance, and (2) divide by 360 (days). Margin interest accrues daily throughout the month and is added to your debit balance at month-end. The month-end interest charge is the sum of the daily accrued interest calculations for the month. We add the accrued interest to your debit balance and start a new calculation each time the applicable interest rate changes and at the close of every statement select your account with a Margin agreement to view more information.

Information Regarding Special Memorandum Account

If you have a Margin Account, this is a combined statement of your Margin Account and Special Memorandum Account maintained for you under Section 220.5 of Regulation T issued by the Board of Governors of the Federal Reserve System. The permanent record of the Special Memorandum Account as required by Regulation T is available for your inspection at your request.

Money Market Fund (MMF) Pricing

You could lose money in MMFs. Although MMFs classified as government funds (i.e., MMFs that invest 99.5% of total assets in cash and/or securities backed by the U.S. government) and retail funds (i.e., \$1.00 per share, they cannot guarantee they will do so. The price of more or less than originally paid. MMFs may impose a fee upon sale or

Page 4 of 12

Expanded Disclosures (CONTINUED)

temporarily suspend sales if liquidity falls below required minimums. During suspensions, shares would not be available for purchases, withdrawals, check writing or ATM debits. A MMF investment is not insured or guaranteed by the Federal Deposit Insurance Corporation or other government agency.

Notice Regarding Global Investment Manager Analysis

The Global Investment Manager Analysis team conducts analysis on various mutual funds and exchange-traded funds for clients holding those funds in certain investment advisory programs. If you have invested in any of these funds in another type of account, such as a brokerage account, you will not receive the same materials and status updates on the funds as we provide to investment advisory clients (including instructions on selling fund shares).

Pricing of Securities

The prices of securities are derived from various sources, and do not necessarily represent the prices at which those securities could have been bought or sold. Although we attempt to use reliable sources of information, we can offer no assurance as to their accuracy, reliability or completeness. Prices are as of the date shown only and are not an offer by us or our affiliates to purchase or sell any instrument or enter into any transaction or a commitment by us or them to make such an offer. Prices of securities not actively traded may not be available, and are indicated by N/A (not available). For additional information on how we price securities, contact us.

Important Information About Auction Rate Securities

For certain Auction Rate Securities there is no or limited liquidity. Therefore, the price(s) for these Auction Rate Securities are indicated by N/A (not available). There can be no assurance that a successful auction will occur or that a secondary market exists or will develop for a particular security.

Structured Investments Risks and Considerations

Structured Investments (Structured Products) are complex products and You may purchase certain assets through us that may be held at are subject to special risks, which may include, but are not limited to: loss of initial investment; issuer credit risk and price volatility resulting from actual or anticipated changes to issuer's and/or guarantor's credit any appreciation of underlying asset(s); risks associated with the underlying asset(s); no periodic payments; call prior to maturity; early redemption fees for market linked deposits; lower interest rates and/or yield compared to conventional debt with comparable maturity; unique tax implications; limited or no secondary market; and conflicts of interest due to affiliation, compensation or other factors which could adversely affect market value or payout to investors. Investors also should consider the concentration risk of owning the related security and their total exposure to any underlying asset. Structured

Investments, which may appear in various product categories and are identified on the Position Description Details line as "Asset Class: Struct figures on the last statement for the calendar year. Only information on Inv," may not perform in a manner consistent with the product category. Forms 1099 should be used for tax reporting. In the case of where they appear, and therefore may not satisfy portfolio asset allocation needs for that category. When displayed, the accrued interest, annual income and yield for structured investments with a contingent income feature (e.g., Range Accrual Notes/Contingent Income Notes) are estimates and assume specified accrual conditions are met during the relevant observation period and payment in full of all contingent interest. Actual accrued interest, annual income and yield included on this statement on trade date basis (excluding BDP and will be dependent upon the performance of the underlying asset(s) and may be significantly lower than estimates shown. For more information also be displayed in the "Unsettled Purchases/Sales Activity" section. on the risks and conflicts of interest related to Structured Investments, log in to Morgan Stanley Online at

www.morganstanley.com/structuredproductsrisksandconflicts. For information on risks specific to your Structured Investments, contact us. flow. Details regarding these benefits and the source and amount of Security Measures

This statement features several embedded security elements to safeguard its authenticity. One is a unique blue security rectangle, printed in heat-sensitive ink on the back of every page. When exposed to warmth, the color will disappear, and then reappear.

SIPC Protection

We are a member of Securities Investor Protection Corporation (SIPC), which protects securities of its customers up to \$500,000 (including \$250,000 for claims for cash). An explanatory brochure is available upon request or at www.sipc.org. Losses due to market fluctuation are not protected by SIPC and assets not held with us may not be covered by SIPC protection. To obtain information about SIPC, including an explanatory SIPC brochure, contact SIPC at 1-202-371-8300 or visit www.sipc.org

Certain Assets Not Held Here

another financial institution. Assets not held with us may not be covered by SIPC protection. We may include information about certain assets on this statement solely as a service to you and are not ratings/spreads; limited or no appreciation and limits on participation in responsible for information provided by external sources. Generally, any financial institution that holds securities is responsible for year-end reporting (e.g., Forms 1099) and separate periodic statements, which may vary from our information due to different reporting periods. In the case of networked mutual funds, we perform all year-end tax reporting.

Total Income

Total income, as used in the income summaries, represents dividends and/or interest on securities we receive on your behalf and credit to your account(s) during the calendar year. We report dividend distributions and taxable bond interest credited to your account to the

IRS. The totals we report may differ from those indicated as "This Year" Corporations, Real Estate Investment Trusts (REITs), Master Limited Partnerships, Regulated Investment Companies and Unit Investment Trusts, some sponsors may reclassify the distribution to a different tax type for year-end reporting.

Transaction Dates and Conditions

Transactions display trade date and settlement date. Transactions are MMFs). Trades that have not settled as of statement month end will Upon written request, we will give you the date and time of a transaction and the name of the other party to a transaction. We and/or our affiliates may accept benefits that constitute payment for order any other remuneration received or to be received by us in connection with any transaction will be furnished upon written request.

Tax and Legal Disclosure

We do not provide legal or tax advice. Please consult your own tax advisor.

Revised 11/2022

Page 5 of 12

Account Summary

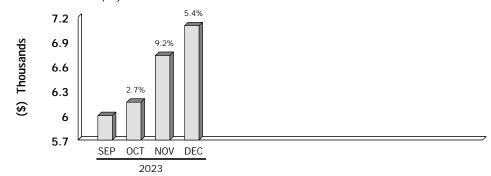
Self-Directed Retirement Account 146-229165-205 Roth IRA **AVDHESH BHARDWAJ**

CHANGE IN VALUE OF YOUR ACCOUNT (includes accrued interest)

	This Period (12/1/23-12/31/23)	This Year (1/1/23-12/31/23)
TOTAL BEGINNING VALUE	\$6,734.15	_
Credits	_	6,000.00
Debits	_	_
Security Transfers	_	_
Net Credits/Debits/Transfers	_	\$6,000.00
Change in Value	361.20	1,095.35
TOTAL ENDING VALUE	\$7,095.35	\$7,095.35

MARKET VALUE OVER TIME

The below chart displays the most recent thirteen months of Market Value.

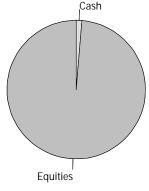


The percentages above represent the change in dollar value from the prior period. They do not represent account investment performance, as they do not consider the impact of contributions and withdrawals, nor other factors that may have affected performance calculations. No percentage will be displayed when the previous month reflected no value.

ASSFT ALLOCATION (includes accrued interest)

TOTAL VALUE	\$7,095.35	100.00%
Equities	7,001.51	98.68
Cash	\$93.84	1.32
	Market Value	Percentage

FDIC rules apply and Bank Deposits are eligible for FDIC insurance but are not covered by SIPC. Cash and securities (including MMFs) are eligible for SIPC coverage. See Expanded Disclosures. Values may include assets externally held, as a courtesy, and may not be covered by SIPC. Foreign Exchange (FX) is neither FDIC nor SIPC insured. For additional information, refer to the corresponding section of this statement.



This asset allocation represents holdings on a trade date basis, and projected settled Cash/BDP and MMF balances. These classifications do not constitute a recommendation and may differ from the classification of instruments for regulatory or tax purposes.



from Morgan Stanley Page 6 of 12

Account Summary		Self-Directed Retir 146	ement Account AVDHE 6-229165-205 Roth IRA	SH BHARDWAJ		
BALANCE SHEET (^ includes accrued interes	·+)		CASH FLOW			
DALANGE STILLT (* includes accided interes	Last Period (as of 11/30/23)	This Period (as of 12/31/23)	ONSTITE COV		This Period (12/1/23-12/31/23)	This Year (1/1/23-12/31/23)
Cash, BDP, MMFs	\$23.73	\$93.84	OPENING CASH, BDP,	MMFs	\$23.73	_
Stocks	6,710.42	7,001.51	Purchases		(1,160.23)	(7,136.56)
Total Assets	\$6,734.15	\$7,095.35	Dividend Reinvestme	nts	(5.25)	(5.25)
TOTAL VALUE	\$6,734.15	\$7,095.35	Sales and Redemptio	ns	1,218.59	1,218.59
	•	• •	Income and Distribut	ions	17.00	17.06
			Total Investment Relate	ed Activity	\$70.11	\$(5,906.16)
			Electronic Transfers-0	Credits	_	6,000.00
			Total Cash Related Act	ivity	_	\$6,000.00
			CLOSING CASH, BDP,	MMFs	\$93.84	\$93.84
INCOME AND DISTRIBUTION SUMMA	ARY		GAIN/(LOSS) SUMI	MARY		
	This Period (12/1/23-12/31/23)	This Year (1/1/23-12/31/23)	, ,	Realized This Period	Realized This Year	Unrealized Inception to Date
Dividends	\$17.00	\$17.00		(12/1/23-12/31/23)	(1/1/23-12/31/23)	(as of 12/31/23)
Interest		0.06	TOTAL GAIN/(LOSS)	\$123.01	\$123.01	\$955.28
TOTAL INCOME AND DISTRIBUTIONS	\$17.00	\$17.06		. which may be subsequently or tax preparation. For additi		

and should not be used for tax preparation. For additional detail, please visit www.etrade.com.



from Morgan Stanley Page 7 of 12

Account Summary

Self-Directed Retirement Account 146-229165-205 Roth IRA **AVDHESH BHARDWAJ**

RETIREMENT RECAP

2023 Fair Market Value (includes accrued interest): \$7,095.35

		2023	
	2022	(year-to-date)	Historical
Contributions			
Individual	_	\$6,000.00	\$6,000.00

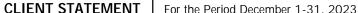
HISTORICAL CONTRIBUTIONS & DISTRIBUTIONS

	Contributions	Distributions
2018 and Prior	\$0.00	\$0.00
2019	0.00	0.00
2020	0.00	0.00
2021	0.00	0.00
2022	0.00	0.00
2023	6,000.00	0.00
LIFETIME	\$6,000.00	\$0.00

The contribution and distribution information on this page is based on information you provided and not intended for tax purposes. Contributions are recorded for the year in which they are received, unless made on or before the applicable deadline and designated for the prior year at the time the contribution is made. Historical information may not include all transactions and/or may group transactions into general categories.

Refer to the Additional Retirement Account Information in the Expanded Disclosures.

BENEFICIARIES (Visit www.etrade.com to view and update your beneficiaries.)





Page 8 of 12

Account Detail

Self-Directed Retirement Account 146-229165-205 Roth IRA

AVDHESH BHARDWAJ

Investment Objectives (in order of priority): Income

Brokerage Account

Inform us if your investment objectives, as defined in the Expanded Disclosures, change.

HOLDINGS

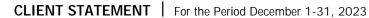
This section reflects positions purchased/sold on a trade date basis. "Market Value" and "Unrealized Gain/(Loss)" may not reflect the value that could be obtained in the market. Your actual investment return may differ from the unrealized gain/(loss) displayed. Fixed Income securities are sorted by maturity or pre-refunding date, and alphabetically within date. Estimated Annual Income a) is calculated on a pre-tax basis, b) does not include any reduction for applicable non-US withholding taxes, c) may include return of principal or capital gains which could overstate such estimates, and d) for holdings that have a defined maturity date within the next 12 months, is reflected only through maturity date. Actual income or yield may be lower or higher than the estimates. Current Yield is an estimate for informational purposes only. It reflects the income generated by an investment, and is calculated by dividing the total estimated annual income by the current market value of the entire position. It does not reflect changes in its price. Structured Investments, identified on the Position Description Details line as "Asset Class: Struct Inv," may appear in various statement product categories. When displayed, the accrued interest, annual income and current yield for those with a contingent income feature (e.g., Range Accrual Notes or Contingent Income Notes) are estimates and assume specified accrual conditions are met during the relevant period and payment in full of all contingent interest. For Floating Rate Securities, the accrued interest, annual income and current yield are estimates based on the current floating coupon rate and may not reflect historic rates within the accrual period.

For additional information related to Unrealized and Realized Gain/(Loss) and tax lot details, including cost basis, please visit www.etrade.com. The information presented on the statement should not be used for tax purposes.

CASH, BANK DEPOSIT PROGRAM AND MONEY MARKET FUNDS

Cash, Bank Deposit Program, and Money Market Funds are generally displayed on a settlement date basis. You have the right to instruct us to liquidate your bank deposit balance(s) or shares of any money market fund balance(s) at any time and have the proceeds of such liquidation remitted to you. Estimated Annual Income, Accrued Interest, and APY% will only be displayed for fully settled positions. Under the Bank Deposit Program, free credit balances held in an account(s) at Morgan Stanley Smith Barney LLC are automatically deposited into an interest-bearing deposit account(s), at Morgan Stanley Bank, N.A. and/or Morgan Stanley Private Bank, National Association, each a national bank, FDIC member and an affiliate of Morgan Stanley. For more information regarding the Bank Deposit Program, go to www.etrade.com/bdpdisclosure. Interest from required Pattern Day Trader minimum equity amounts retained in Cash Balance Program.

			/-Day		
Description		Market Value	Current Yield %	Est Ann Income	APY %
MORGAN STANLEY BANK N.A.		\$93.84		\$0.01	0.010
	Percentage				
	of Holdings	Market Value		Est Ann Income	
CASH, BDP, AND MMFs	1.32%	\$93.84		\$0.01	



From Morgan Stanley

Page 9 of 12

Unrealized

Current

Account Detail

Self-Directed Retirement Account 146-229165-205 Roth IRA **AVDHESH BHARDWAJ**

STOCKS

COMMON STOCKS

Morgan Stanley & Co. LLC (Morgan Stanley) and Morningstar, Inc.'s equity research ratings are shown for certain securities. These ratings represent the opinions of the research provider and are not representations or guarantees of performance. The applicable research report contains more information regarding the analyst's opinions, analysis, and rating, and you should read the entire research report and not infer its contents. For ease of comparison, Morgan Stanley and Morningstar, Inc.'s equity research ratings have been normalized to a 1 (Buy), 2 (Hold), and 3 (Sell). Refer to your June or December statement for a summary guide describing the ratings. We do not take responsibility for, nor guarantee the accuracy, completeness, or timeliness of research prepared for Morningstar, Inc.

Security Description		Quantity	Share Price	Total Cost	Market Value	Gain/(Loss)	Est Ann Income	Yield %
BROADCOM INC (AVGO)	Purchases	1.000	\$1,116.250	\$1,001.16	\$1,116.25	\$115.09		
Reinvestments		0.005		5.25	5.58	0.33		
	Total	1.005		1,006.41	1,121.83	115.42	21.10	1.88
Rating: Morningstar: 3; Next Dividend Payable 03/2	2024; Asset Class: Equities							
NETFLIX INC (NFLX)	Naca Equition	7.000	486.880	2,711.13	3,408.16	697.03	_	_
Rating: Morgan Stanley: 1, Morningstar: 3; Asset C	iass: Equilles		4/0.040		4 400 00			
PEPSICO INC NC (PEP) Rating: Morgan Stanley: 2, Morningstar: 1; Next Div	vidend Payable 01/05/24; Asset C	7.000 lass: Equities	169.840	1,169.00	1,188.88	19.88	35.42	2.98
T-MOBILE US INC COM (TMUS)		8.000	160.330	1,159.69	1,282.64	122.95	20.80	1.62
Rating: Morgan Stanley: 1, Morningstar: 2; Next Div	vidend Payable 03/2024; Asset Cla	ass: Equities						
	Percentage of Holdings			Total Cost	Market Value	Unrealized Gain/(Loss)	Est Ann Income	Current Yield %
STOCKS	98.68%			\$6,046.23	\$7,001.51	\$955.28	\$77.32	1.10%
	Percentage of Holdings			Total Cost	Market Value	Unrealized Gain/(Loss)	Est Ann Income Accrued Interest	Current Yield %
TOTAL VALUE	100.00%			\$6,046.23	\$7,095.35	\$955.28	\$77.33	1.09%

Unrealized Gain/(Loss) totals only reflect positions that have both cost basis and market value information available. Cash, MMF, Deposits and positions stating 'Please Provide' or 'Pending Corporate Actions' are not included.



Page 10 of 12

Account Detail Self-Directed Retirement Account 146-229165-205 Roth IRA AVDHESH BHARDWAJ AVDHESH BHARDWAJ Roth IRA

ALLOCATION OF ASSETS

			Fixed Income &		Structured	
	Cash	Equities	Preferred Securities	Alternatives	Investments	Other
Cash, BDP, MMFs	\$93.84	_	_	_	_	_
Stocks	_	\$7,001.51	_	_	_	<u> </u>
TOTAL ALLOCATION OF ASSETS	\$93.84	\$7,001.51	_	_	_	_

ACTIVITY

CASH FLOW ACTIVITY BY DATE

Activity	Settleme	nt					
Date	Date	Activity Type	Description	Comments	Quantity	Price	Credits/(Debits)
12/11	12/13	Sold	QUALCOMM INC	ACTED AS AGENT	9.000	\$135.4000	\$1,218.59
				UNSOLICITED TRADE			
12/11	12/13	Bought	BROADCOM INC	ACTED AS AGENT	1.000	1,001.1600	(1,001.16)
				UNSOLICITED TRADE			
12/12	12/14	Bought	T-MOBILE US INC COM	ACTED AS AGENT	1.000	159.0700	(159.07)
				UNSOLICITED TRADE			
12/14		Qualified Dividend	QUALCOMM INC				7.20
12/15		Qualified Dividend	T-MOBILE US INC COM				4.55
12/29		Qualified Dividend	BROADCOM INC				5.25
12/29		Dividend Reinvestment	BROADCOM INC	ACTED AS AGENT	0.005	1,124.2661	(5.25)
				DIVIDEND REINVESTMENT			

NET CREDITS/(DEBITS) \$70.11

Purchase and Sale transactions above may have received an average price execution. Details regarding the actual prices are available upon request.

MONEY MARKET FUND (MMF) AND BANK DEPOSIT PROGRAM ACTIVITY

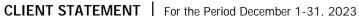
Activity		
Date Activity Type	Description	Credits/(Debits)
12/13 Automatic Investment	BANK DEPOSIT PROGRAM	\$217.43
12/14 Automatic Redemption	BANK DEPOSIT PROGRAM	(151.87)
12/15 Automatic Investment	BANK DEPOSIT PROGRAM	4.55

NET ACTIVITY FOR PERIOD \$70.11

MESSAGES

Senior Investor Helpline

For any inquiries or potential concerns, senior investors or someone acting on their behalf may contact our Firm by calling (800) 280-4534.





Page 11 of 12

Account Detail

Self-Directed Retirement Account 146-229165-205 Roth IRA **AVDHESH BHARDWAJ**

FINRA BrokerCheck

FINRA has established the public disclosure program, known as BrokerCheck, to provide certain information regarding the disciplinary history of FINRA members and their associated persons. The BrokerCheck Hotline Number is 1-800-289-9999. The FINRA website address is www.finra.org. An investor brochure that includes information describing FINRA BrokerCheck may be obtained from FINRA.

Tips on Protecting Yourself from Fraudulent Account Activity

The protection of client data is of the utmost importance to us. Scams are on the rise, and they have become more sophisticated. Please remember to never share your personal information including account verification codes, account numbers, passwords or social security numbers with anyone you do not personally know.

Please be cautious opening attachments, clicking on links, or allowing external access to your computer. Scammers will be aggressive and create a sense of urgency. Scammers will promise unbelievable returns using crypto currency investing or sweepstakes/lottery. Scammers will use social media apps to build trust and then make sudden requests for money due to a hardship or emergency.

If you have any questions regarding scams or believe that you are a victim of a scam, please contact us or call 888-454-3965 to report online fraud or security concerns.

Important Information Regarding Your Account Summary

The Account Summary section on this statement reflects information from the date your account was transferred to Morgan Stanley Smith Barney LLC or, if this is a new account, the date the account was opened. To view all historical data, (i.e., Realized Gain/(Loss) information) please visit www.etrade.com/gainloss.

Important Reminder on Designation of Beneficiary

If you don't have a beneficiary for your IRA or it has been a while since you have reviewed your beneficiary designation, review your beneficiaries to ensure they are accurate and up to date. Visit www.etrade.com to view and update your beneficiaries.

E*TRADE from Morgan Stanley is a business of Morgan Stanley.

2023 IRA Fair Market Value - 5498

This information is being furnished to the Internal Revenue Service ("IRS").

Morgan Stanley Smith Barney LLC is required by law to report the calendar year end Fair Market Value ("FMV") of an IRA, along with the FMV and type(s) of certain specified assets/hard-to-value assets held in an IRA to the Internal Revenue Service ("IRS") and to IRA holders.

For purposes of this reporting requirement, the "2023 Fair Market Value," along with the "2023 Fair Market Value of Certain Specified Assets" and the "Type of specified asset" (if applicable) reported on this Year-End Statement will serve as your written notification of this FMV information in compliance with IRS requirements and will be sent to the IRS electronically, on IRS Form 5498, along with your name, address, and tax identification number (e.g., Social Security Number).

If we receive an adjusted year-end value for any investments (e.q., custodial annuities) held within this IRA, your FMV information may change. Any changes to the FMV information will be reflected on your next statement and reported electronically to the IRS. Please note, however, that a second notice (on IRS Form 5498) will be provided to you if you make any reportable contributions to your IRA for 2023, including, for example, individual contributions made on or before April 15, 2024, that are designated as 2023 contributions, as well as rollovers, recharacterizations, and, if applicable, Roth conversions made to your IRA on or before December 31, 2023.

Important information about your 2023 tax reporting

If your E*TRADE account was transferred to Morgan Stanley Smith Barney LLC (MSSB) in 2023, you may receive multiple tax forms for 2023: tax forms for your original E*TRADE account that reports all activity with E*TRADE Securities LLC before the transfer date, and additional tax forms for your transferred account that reports all activity with MSSB after the transfer date. Please note, there may be a slight timing difference in the availability of the two forms. If your brokerage or stock plan account(s) do not meet the minimum IRS threshold for taxable activity, we'll post a notification under Documents > General Correspondence. For more information on what to expect, visit https://us.etrade.com/l/tax-year-2023.

Remember, if you also have a full service account with MSSB, you'll receive a separate tax form for that account, which will be available on Morgan Stanley Online. Only forms for your E*TRADE account will be available in the Tax Center.



This page intentionally left blank